



Glass Passivated Bridge Rectifiers

FEATURES

- Glass passivated junction
- Ideal for printed circuit board
- High case dielectric strength
- Typical IR less than 0.1µA
- High surge current capability
- UL Recognized File # E-326243
- Compliant to RoHS Directive 2011/65/EU and in accordance to WEEE 2002/96/EC
- Halogen-free according to IEC 61249-2-21 definition





KBU



MECHANICAL DATA

Case: KBU

Molding compound, UL flammability classification rating 94V-0

Base P/N with suffix "G" on packing code - green compound (halogen-free)

Terminal: Matte tin plated leads, solderable per JESD22-B102

Meet JESD 201 class 1A whisker test **Mounting torque:** 0.56 Nm max. **Weight:** 7.2 g (approximately)

MAXIMUM RATINGS AND ELECTRICAL CHARACTERISTICS (T _A =25°C unless otherwise noted)									
	CVMPOL	KBU	KBU	KBU	KBU	KBU	KBU	KBU	Unit
PARAMETER	SYMBOL	401G	402G	403G	404G	405G	406G	407G	
Maximum repetitive peak reverse voltage	V_{RRM}	50	100	200	400	600	800	1000	V
Maximum RMS voltage	V_{RMS}	35	70	140	280	420	560	700	V
Maximum DC blocking voltage	V _{DC}	50	100	200	400	600	800	1000	V
Maximum average forward rectified current	I _{F(AV)}	4			Α				
Peak forward surge current, 8.3 ms single half sine-wave superimposed on rated load	I _{FSM}	150				Α			
Rating for fusing (t<8.3ms)	l ² t	93			A ² s				
Maximum instantaneous forward voltage (Note 1) I_F = 2A I_F = 4A	V _F				1.0 1.1				V
Maximum DC reverse current T_J =25 °C at rated DC blocking voltage T_J =125 °C	I _R	5 500			μΑ				
Typical junction capacitance per leg	Cj	240			pF				
Typical thermal resistance	$R_{ hetaJC} \ R_{ hetaJA}$	4 19			°C/W				
Operating junction temperature range T _J		- 55 to +150				οС			
Storage temperature range	T _{STG}			-	55 to +15	50			οС

Note 1: Pulse Test with PW=300µs, 1% Duty Cycle

Note 2: Measured at 1MHz and applied Reverse Voltage of 4.0V D.C.



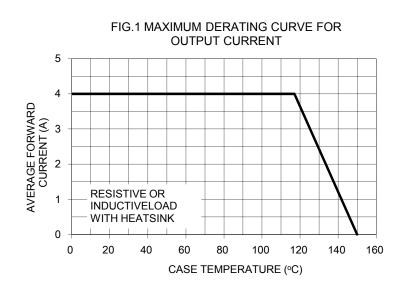
ORDERING INFORMATION						
PART NO.	PACKING CODE	PACKING CODE SUFFIX	PACKAGE	PACKING		
KBU40xG (Note 1)	ТО	G	KBU	500 / Tray		

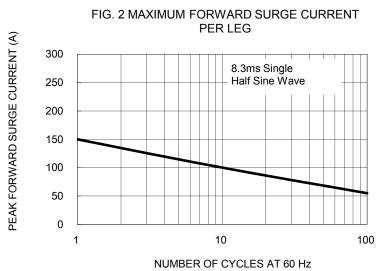
Note 1: "x" defines voltage from 50V (KBU401G) to 1000V (KBU407G)

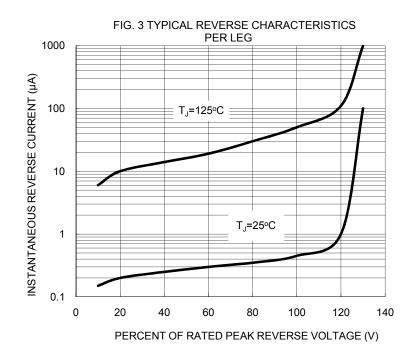
EXAMPLE							
PREFERRED P/N PART NO		PACKING CODE	PACKING CODE SUFFIX	DESCRIPTION			
KBU407G T0	KBU407G	T0					
KBU407G T0G	KBU407G	T0	G	Green compound			

RATINGS AND CHARACTERISTICS CURVES

(TA=25°C unless otherwise noted)







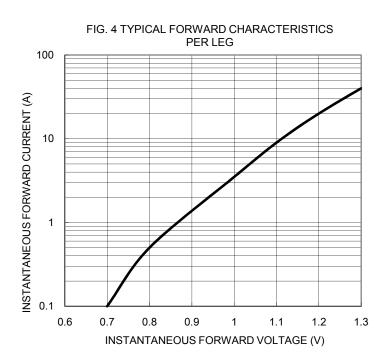
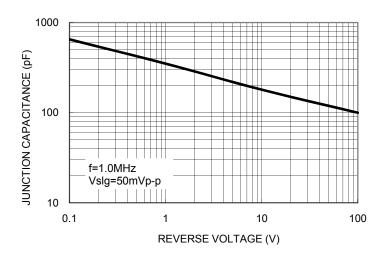
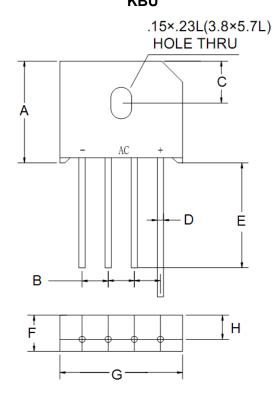




FIG. 5 TYPICAL JUNCTION CAPACITANCE



PACKAGE OUTLINE DIMENSIONS KBU



DIM.	Unit	(mm)	Unit (inch)			
DIIVI.	Min	Max	Min	Max		
Α	18.8	19.8	0.740	0.780		
В	4.6	5.6	0.181	0.220		
С	8.2 (TYP.)		0.322 (TYP.)			
D	1.2	1.3	0.047	0.051		
Е	20.0	-	0.787	-		
F	6.8	7.1	0.268	0.280		
G	22.7	23.7	0.894	0.933		
Н	4.6	5.0	0.181	0.197		

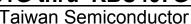
MARKING DIAGRAM



P/N = Specific Device Code
G = Green Compound

YWW = Date Code

YWW = Date Code F = Factory Code





Notice

Specifications of the products displayed herein are subject to change without notice. TSC or anyone on its behalf, assumes no responsibility or liability for any errors inaccuracies.

Information contained herein is intended to provide a product description only. No license, express or implied,to any intellectual property rights is granted by this document. Except as provided in TSC's terms and conditions of sale for such products, TSC assumes no liability whatsoever, and disclaims any express or implied warranty, relating to sale and/or use of TSC products including liability or warranties relating to fitness for a particular purpose, merchantability, or infringement of any patent, copyright, or other intellectual property right.

The products shown herein are not designed for use in medical, life-saving, or life-sustaining applications. Customers using or seling these products for use in such applications do so at their own risk and agree to fully indemnify TSC for any damages resulting from such improper use or sale.

Document Number: DS_D1409010 Version: H14

Mouser Electronics

Authorized Distributor

Click to View Pricing, Inventory, Delivery & Lifecycle Information:

Taiwan Semiconductor:

KBU401G KBU402G KBU403G KBU404G KBU405G KBU406G KBU407G