

Is Now Part of



ON Semiconductor®

To learn more about ON Semiconductor, please visit our website at <u>www.onsemi.com</u>

ON Semiconductor and the ON Semiconductor logo are trademarks of Semiconductor Components Industries, LLC dba ON Semiconductor or its subsidiaries in the United States and/or other countries. ON Semiconductor owns the rights to a number of patents, trademarks, copyrights, trade secrets, and other intellectual property. A listing of ON Semiconductor's product/patent coverage may be accessed at www.onsemi.com/site/pdf/Patent-Marking.pdf. ON Semiconductor reserves the right to make changes without further notice to any products herein. ON Semiconductor makes no warranty, representation or guarantee regarding the suitability of its products for any particular purpose, nor does ON Semiconductor assume any liability arising out of the application or use of any product or circuit, and specifically disclaims any and all liability, including without limitation special, consequential or incidental damages. Buyer is responsible for its products and applications using ON Semiconductor dates sheds, regardless of any support or applications information provided by ON Semiconductor. "Typical" parameters which may be provided in ON Semiconductor dates sheds and/or specifications can and do vary in different applications and actual performance may vary over time. All operating parameters, including "Typicals" must be validated for each customer application by customer's technical experts. ON Semiconductor does not convey any license under its patent rights of others. ON Semiconductor products are not designed, intended, or authorized for use on similar classification in a foreign jurisdiction or any devices intended for implantation in the human body. Should Buyer purchase or use ON Semiconductor and its officers, employees, subsidiaries, affliates, and distributors harmless against all claims, costs, damages, and expenses, and reasonable attorney fees arising out or i, directly or indirectly, any lay bed ON Semiconductor and its officers, employees, ween if such claim alleges that ON Semiconductor was negligent regarding the d

January 2016



FFB20UP30DN 20 A, 300 V, Ultrafast Dual Diode

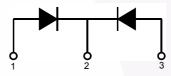
Features

- Ultrafast Recovery, t_{rr} = 45 ns (@ I_F = 10 A)
- Max Forward Voltage, V_F = 1.3 V (@ T_C = 25°C)
- Reverse Voltage : V_{RRM} = 300 V
- Avalanche Energy Rated
- RoHS Compliant

Applications

- General Purpose
- SMPS,Welder
- Free-Wheeling Diode for Motor Application
- Power Switching Circuits





The FFB20UP30DN is an ultrafast dual diode with low forward

voltage drop and rugged UIS capability. This device is intended for use as freewheeling and clamping diodes in a variety of

switching power supplies and other power switching applications. It is specially suited for use in switching power supplies and

industrial applicationa as welder application.

1. Anode 2. Cathode 3. Anode

1.Anode 2.Cathode 3.Anode

Absolute Maximum Ratings (per diode) T_C = 25°C unless otherwise noted

Symbol	Parameter	Ratings	Unit
V _{RRM}	Peak Repetitive Reverse Voltage	300	V
V _{RWM}	Working Peak Reverse Voltage	300	V
V _R	DC Blocking Voltage	300	V
I _{F(AV)}	Average Rectified Forward Current (per Diode) @Tc = 130°C	10	A
I _{FSM}	Non-repetitive Peak Surge Current 60Hz Single Half-Sine Wave	180	A
T _{J,} T _{STG}	Operating Junction and Storage Temperature	- 65 to +175	°C

Description

Thermal Characteristics

Symbol	Parameter	Ratings	Unit
$R_{ ext{ heta}JC}$	Maximum Thermal Resistance, Junction to Case	2.0	°C/W

Package Marking and Ordering Information

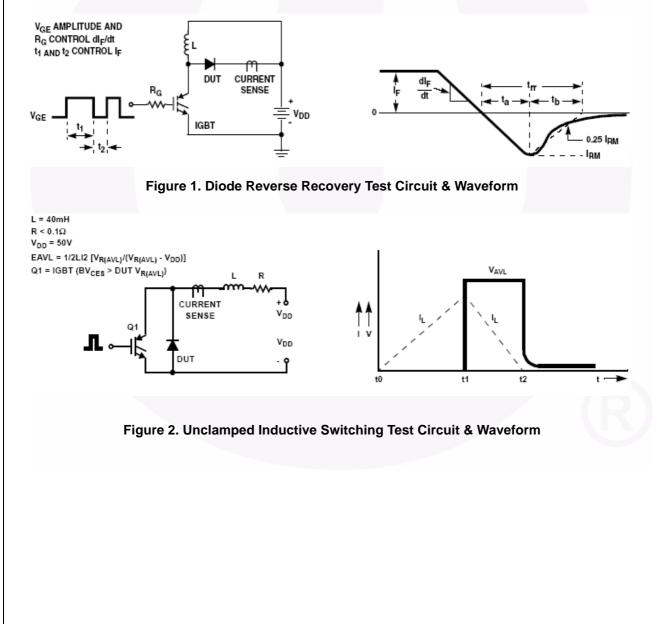
Part Number	Top Mark	Package	Packing Method	Reel Size	Tape Width	Quantity
FFB20UP30DNTM	F20UP30DN	D ² -PAK	Reel	13" Dia	N/A	800

Symbol	Parameter		Min.	Тур.	Max.	Unit
V _F *	I _F = 10 A I _F = 10 A	T _C = 25 °C T _C = 150 °C	-	-	1.3 1.2	V V
I _{R *}	V _R = 300 V V _R = 300 V	T _C = 25 °C T _C = 150 °C	-	-	1 500	μΑ μΑ
T _{rr}	$ I_{F} = 0.5 \text{ A}, I_{rr} = 1 \text{ A}, V_{CC} = 30 \text{ V} $ $ I_{F} = 1 \text{ A}, di_{F}/dt = 100 \text{ A}/\mu \text{s}, V_{R} = 30 \text{ V} \text{ I}_{F} $ $ = 10 \text{ A}, di_{F}/dt = 200 \text{ A}/\mu \text{s}, V_{R} = 195 \text{ V} $	$T_{C} = 25 \text{ °C}$ $T_{C} = 25 \text{ °C}$ $T_{C} = 25 \text{ °C}$	- - -	- - -	30 35 45	ns ns ns
t _a t _b Q _{rr}	I _F =10 A, di _F /dt = 200 A/μs, V _R = 195V	$T_{C} = 25 \text{ °C}$ $T_{C} = 25 \text{ °C}$ $T_{C} = 25 \text{ °C}$	- - -	11 13 20	- - -	ns ns nC
W _{AVL}	Avalanche Energy (L = 20 mH)		20	-	-	mJ

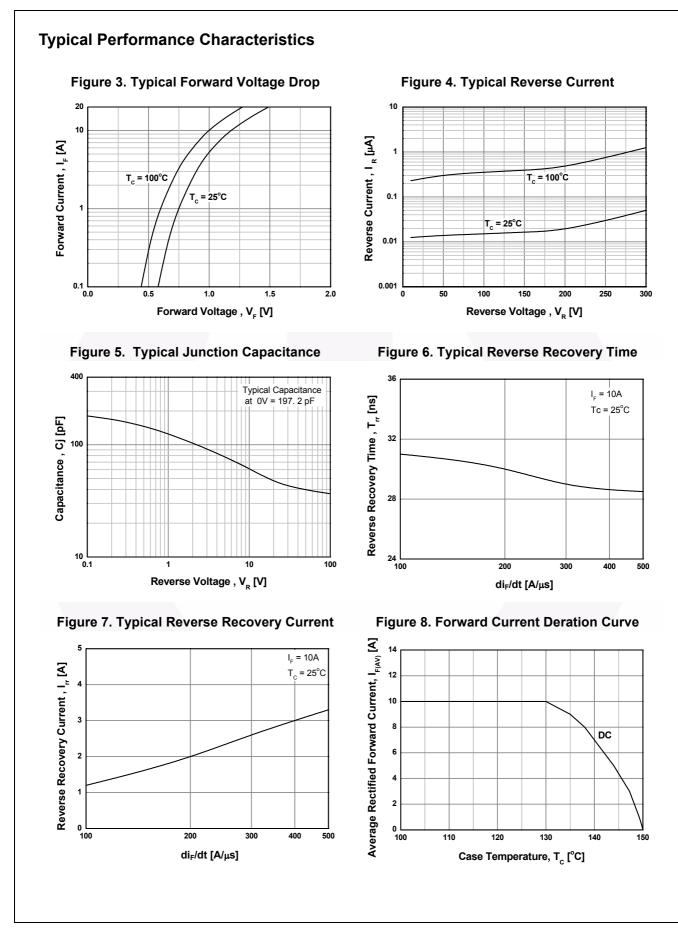
... . . .

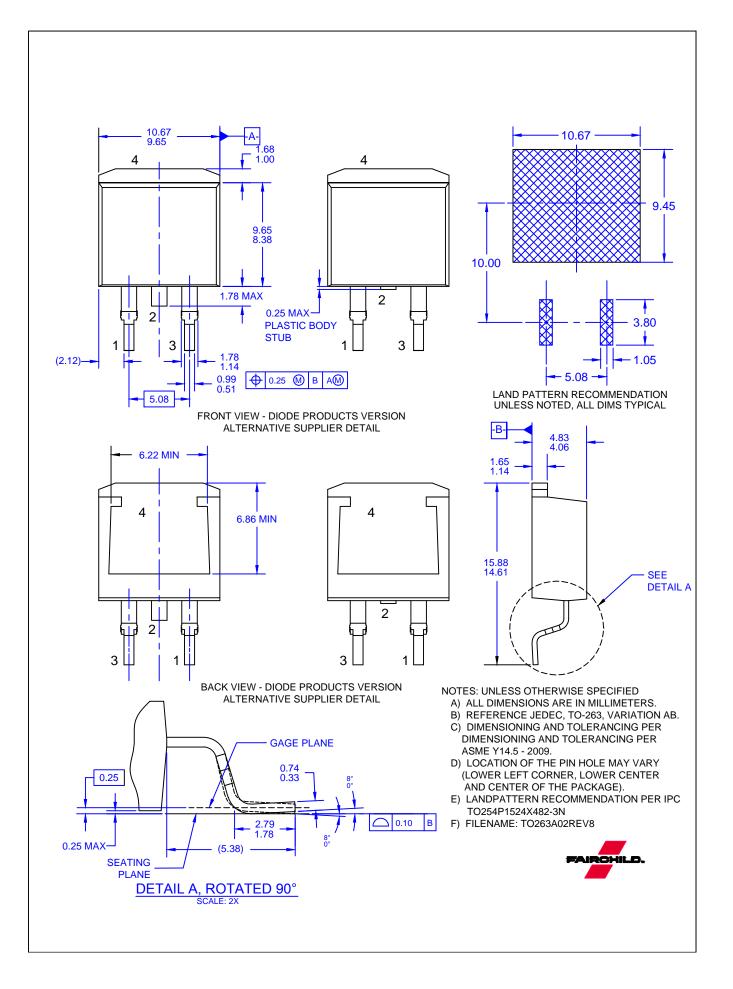
*Pulse Test: Pulse Width=300 µs, Duty Cycle=2%

Test Circuit and Waveforms



FFB20UP30DN — Ultrafast Dual Diode





ON Semiconductor and are trademarks of Semiconductor Components Industries, LLC dba ON Semiconductor or its subsidiaries in the United States and/or other countries. ON Semiconductor owns the rights to a number of patents, trademarks, copyrights, trade secrets, and other intellectual property. A listing of ON Semiconductor's product/patent coverage may be accessed at <u>www.onsemi.com/site/pdf/Patent-Marking.pdf</u>. ON Semiconductor reserves the right to make changes without further notice to any products herein. ON Semiconductor makes no warranty, representation or guarantee regarding the suitability of its products for any particular purpose, nor does ON Semiconductor assume any liability arising out of the application or use of any product or circuit, and specifically disclaims any and all liability, including without limitation special, consequential or incidental damages. Buyer is responsible for its products and applications using ON Semiconductor products, including compliance with all laws, regulations and safety requirements or standards, regardless of any support or applications information provided by ON Semiconductor. "Typical" parameters which may be provided in ON Semiconductor data sheets and/or specifications can and do vary in different applications and actual performance may vary over time. All operating parameters, including "Typicals" must be validated for each customer application by customer's technical experts. ON Semiconductor does not convey any license under its patent rights of others. ON Semiconductor products are not designed, intended, or authorized for use as a critical component in life support systems or any FDA Class 3 medical devices or medical devices with a same or similar classification in a foreign jurisdiction or any devices intended for implantation in the human body. Should Buyer purchase or use ON Semiconductor has against all claims, costs, damages, and expenses, and reasonable attorney fees arising out of, directly or indirectly, any claim of personal injury or death ass

PUBLICATION ORDERING INFORMATION

LITERATURE FULFILLMENT:

Literature Distribution Center for ON Semiconductor 19521 E. 32nd Pkwy, Aurora, Colorado 80011 USA Phone: 303-675-2175 or 800-344-3860 Toll Free USA/Canada Fax: 303-675-2176 or 800-344-3867 Toll Free USA/Canada Email: orderlit@onsemi.com N. American Technical Support: 800–282–9855 Toll Free USA/Canada Europe, Middle East and Africa Technical Support: Phone: 421 33 790 2910

Japan Customer Focus Center Phone: 81-3-5817-1050 ON Semiconductor Website: www.onsemi.com

Order Literature: http://www.onsemi.com/orderlit

For additional information, please contact your local Sales Representative

© Semiconductor Components Industries, LLC

Mouser Electronics

Authorized Distributor

Click to View Pricing, Inventory, Delivery & Lifecycle Information:

Fairchild Semiconductor: FFB20UP30DNTM