

DATA SHEET

GAS DISCHARGE TUBES TELEPHONE INTERFACE 2R-8x6 series RoHS compliant & free





Product specification– July 12, 2023 V.I

AGEO | Circuit Protection

GAS DISCHARGE TUBS

2R-8x6 series

Gas Discharge Tube (GDT) Data Sheet

Features

- Provide ultra-fast response to surge voltage from slow-rising surge of 100V/s to rapid-rising surge of 1KV/µs
- Stable breakdown voltage
- High insulation resistance
- Low capacitance (≤1.5pF)
- High holdover voltage
- Large absorbing transient current capability
- Micro-Gap Design
- Size: 8.0mm*6.0mm
- Storage and operating temperature: -40°C ~ +85°C

2RMXXXM-8

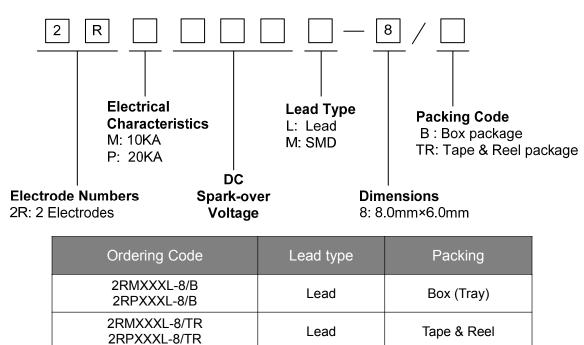
2RPXXXM-8

- Meets MSL level 1, per J-STD-020
- Safety certification: UL

Applications

- Repeaters, Modems
- Telephone Interface, Line cards
- Data communication equipment
- Line test equipment

Part Number Code



SMD

Tape & Reel



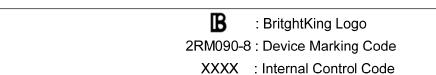
YAGEO | Circuit Protection

GAS DISCHARGE TUBS

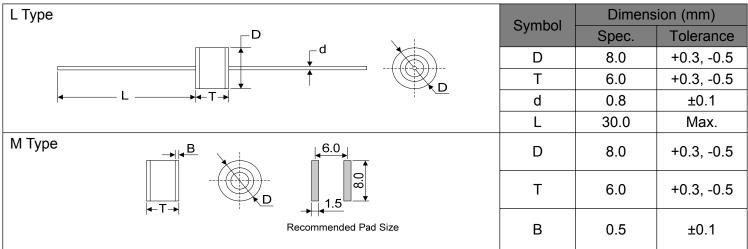
2R-8x6 series

<u>3</u> 7

Marking



Dimensions



Electrical Characteristics

Part Number		DC Spark-over Voltage	Maximum Impulse Spark-over Voltage	Nominal Impulse Discharge Current	Alternating Discharge Current	Impulse Life	Minir Insul Resis	ation	Maximum Capacitance	Device Marking Code
		100V/s	1000V/µs	8/20µs 10times	50Hz, 1sec	10/1000µs 100A	Test Voltage	(GΩ)	1MHz	
		(V)	(V)	(KA)	(A)	(times)	DC(V)		(pF)	
2RM075L-8	2RM075M-8	75±20%	600	10	10	500	25	1.0	1.5	2RM075-8
2RM090L-8	2RM090M-8	90±20%	600	10	10	500	50	1.0	1.5	2RM090-8
2RM120L-8	2RM120M-8	120±20%	600	10	10	500	50	1.0	1.5	2RM120-8
2RM145L-8	2RM145M-8	145±20%	700	10	10	500	100	1.0	1.5	2RM145-8
2RM150L-8	2RM150M-8	150±20%	700	10	10	500	100	1.0	1.5	2RM150-8
2RM230L-8	2RM230M-8	230±20%	700	10	10	500	100	1.0	1.5	2RM230-8
2RM250L-8	2RM250M-8	250±20%	800	10	10	500	100	1.0	1.5	2RM250-8
2RM300L-8	2RM300M-8	300±20%	900	10	10	500	100	1.0	1.5	2RM300-8
2RM350L-8	2RM350M-8	350±20%	900	10	10	500	100	1.0	1.5	2RM350-8
2RM400L-8	2RM400M-8	400±20%	1000	10	10	500	100	1.0	1.5	2RM400-8
2RM470L-8	2RM470M-8	470±20%	1100	10	10	500	250	1.0	1.5	2RM470-8
2RM600L-8	2RM600M-8	600±20%	1300	10	10	500	250	1.0	1.5	2RM600-8
2RM800L-8	2RM800M-8	800±20%	1500	10	10	500	250	1.0	1.5	2RM800-8
2RP075L-8	2RP075M-8	75±20%	600	20	20	500	25	1.0	1.5	2RP075-8
2RP090L-8	2RP090M-8	90±20%	600	20	20	500	50	1.0	1.5	2RP090-8
2RP120L-8	2RP120M-8	120±20%	600	20	20	500	50	1.0	1.5	2RP120-8
2RP145L-8	2RP145M-8	145±20%	700	20	20	500	100	1.0	1.5	2RP145-8
2RP150L-8	2RP150M-8	150±20%	700	20	20	500	100	1.0	1.5	2RP150-8
2RP230L-8	2RP230M-8	230±20%	700	20	20	500	100	1.0	1.5	2RP230-8
2RP250L-8	2RP250M-8	250±20%	800	20	20	500	100	1.0	1.5	2RP250-8
2RP300L-8	2RP300M-8	300±20%	900	20	20	500	100	1.0	1.5	2RP300-8
2RP350L-8	2RP350M-8	350±20%	900	20	20	500	100	1.0	1.5	2RP350-8
2RP400L-8	2RP400M-8	400±20%	1000	20	20	500	100	1.0	1.5	2RP400-8
2RP470L-8	2RP470M-8	470±20%	1100	20	20	500	250	1.0	1.5	2RP470-8
2RP600L-8	2RP600M-8	600±20%	1300	20	20	500	250	1.0	1.5	2RP600-8
2RP800L-8	2RP800M-8	800±20%	1500	20	20	500	250	1.0	1.5	2RP800-8

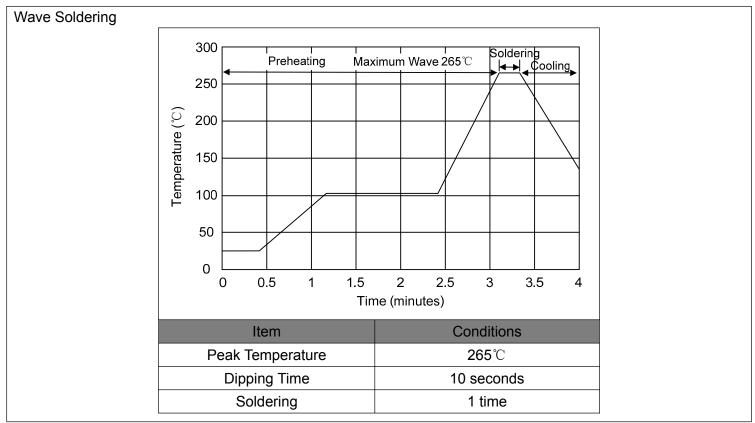
YAGEO Circuit Protection

GAS DISCHARGE TUBS

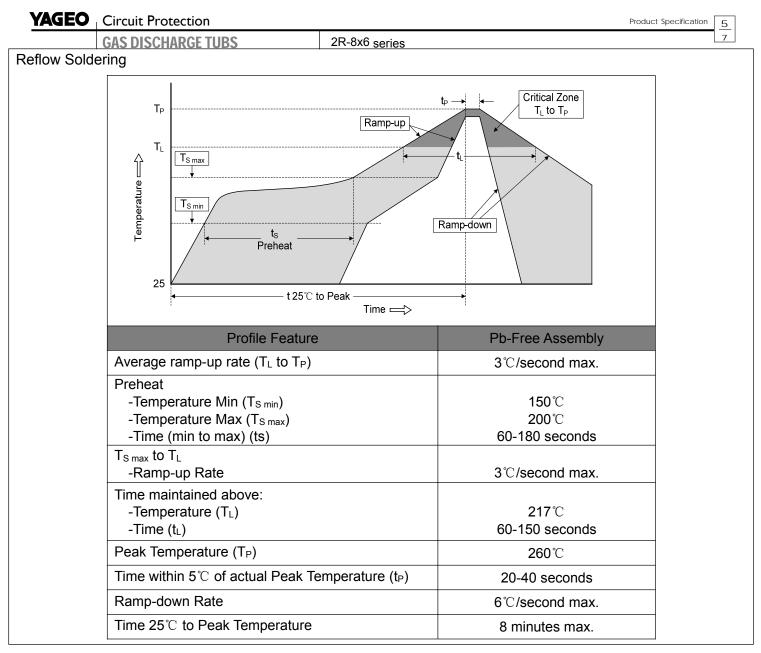
2R-8x6 series

Items	Test Condition/Description	Requirement
DC Spark-over Voltage	The voltage is measured with voltage ramp dv/dt=100V/s.	
Maximum Impulse Spark-over Voltage	The maximum impulse spark-over voltage is measured with voltage ramp dv/dt=1000V/ μ s.	
Impulse Discharge Current	Maximum 8/20µs surge current that can be applied between two electrodes, 5 positive and 5 negative surges, with 3 minutes interval time.	To meet the specified value
Alternating Discharge Current	Rated RMS value of AC current at 50Hz, 1 sec. for 10 times with interval time 3 min.	
Insulation Resistance	The resistance of gas tube shall be measured between two electrodes.	
Capacitance	The capacitance of gas tube shall be measured between two electrodes. Test frequency: 1MHz	

Recommended Soldering Conditions

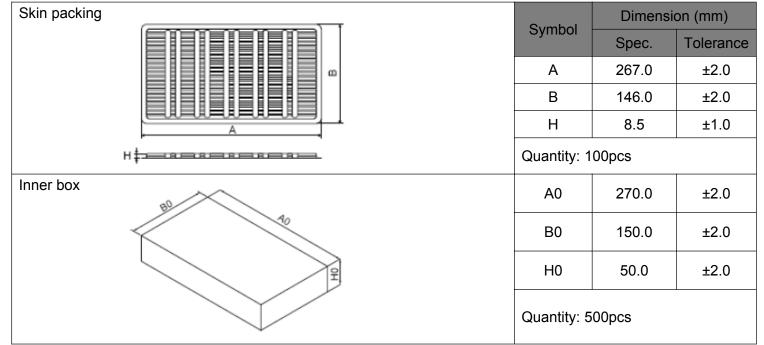


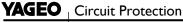
 $\frac{4}{7}$



Packaging

Axial Packing (Box)





GAS DISCHARGE TUBS

2R-8x6 series

Tolerance

±0.5

±1.0

±0.5

±0.5

±0.1

±2.0

±2.0

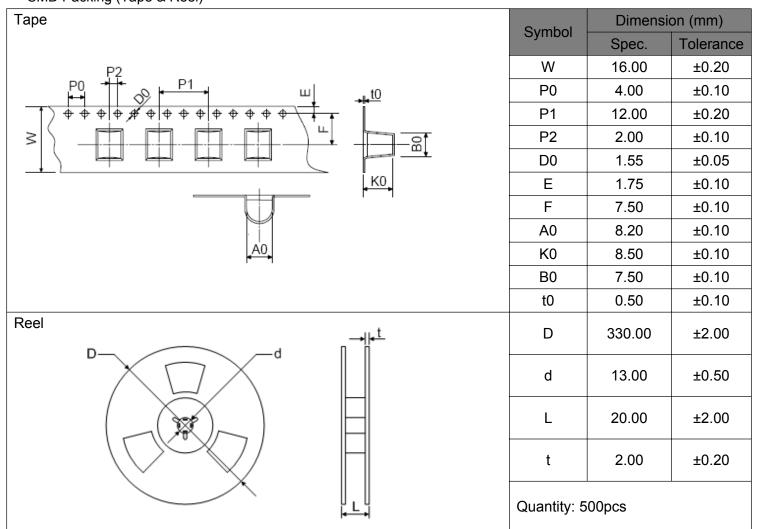
±2.0

±0.5

±0.2

Axial Packing (Tape & Reel) Tape Dimension (mm) Symbol Ρ Spec. Ε Ρ 10.0 F W 65.0 W Е 6.0 d F 26.5 d 0.8 Reel A1 330.0 B1 _ B1 70.0 D A1 C1 82.0 C1 D 25.0 t 2.0 Quantity: 500pcs →Ī+-t

SMD Packing (Tape & Reel)



LEGAL DISCLAIMER

YAGEO, its distributors and agents (collectively, "YAGEO"), hereby disclaims any and all liabilities for any errors, inaccuracies or incompleteness contained in any product related information, including but not limited to product specifications, datasheets, pictures and/or graphics. YAGEO may make changes, modifications and/or improvements to product related information at any time and without notice.

YAGEO makes no representation, warranty, and/or guarantee about the fitness of its products for any particular purpose or the continuing production of any of its products. To the maximum extent permitted by law, YAGEO disclaims (i) any and all liability arising out of the application or use of any YAGEO product, (ii) any and all liability, including without limitation special, consequential or incidental damages, and (iii) any and all implied warranties, including warranties of fitness for a particular purpose, non -infringement and merchantability.

YAGEO products are designed for general purpose applications under normal operation and usage conditions. Please contact YAGEO for the applications listed below which require especially high reliability for the prevention of defects which might directly cause damage to the third party's life, body or property: Aerospace equipment (artificial satellite, rocket, etc.), Atomic energy-related equipment, Aviation equipment, Disaster prevention equipment, crime prevention equipment, Electric heating apparatus, burning equipment, Highly public information network equipment, data-processing equipment, Medical devices, Military equipment, Power generation control equipment, Safety equipment, Traffic signal equipment, Transportation equipment and Undersea equipment, or for any other application or use in which the failure of YAGEO products could result in personal injury or death, or serious property damage. Particularly **YAGEO Corporation and its affiliates do not recommend the use of commercial or automotive grade products for high reliability applications or manned space flight.**

Information provided here is intended to indicate product specifications only. YAGEO reserves all the rights for revising this content without further notification, as long as products are unchanged. Any product change will be announced by PCN.

Mouser Electronics

Authorized Distributor

Click to View Pricing, Inventory, Delivery & Lifecycle Information:

YAGEO:

2RM600L-8 2RM600L-8/TR 2RP075L-8/TR 2RP600L-8/TR 2RM075L-8/B 2RM075L-8/TR 2RM075M-8 2RM090L-5/B 2RM090L-8/B 2RM090L-8/TR 2RM090M-8 2RM120L-8/B 2RM120L-8/TR 2RM120M-8 2RM145L-8/B 2RM145L-8/TR 2RM145M-8 2RM150L-8/B 2RM150L-8/TR 2RM150M-8 2RM230L-8/B 2RM230L-8/TR 2RM230M-8 2RM250L-8/B 2RM250L-8/TR 2RM250M-8 2RM300L-8/B 2RM300L-8/TR 2RM300M-8 2RM350L-8/B 2RM350L-8/B 2RM350L-8/B 2RM400L-8/TR 2RM400M-8 2RM470L-8/B 2RM470L-8/TR 2RM470M-8 2RM600L-8/B 2RM600M-8 2RM400L-8/B 2RM400L-8/TR 2RM400M-8 2RM470L-8/B 2RM470L-8/TR 2RM470M-8 2RM600L-8/B 2RM600M-8 2RM800L-8/B 2RM800L-8/TR 2RM800M-8 2RP075L-8/B 2RP075M-8 2RP090L-8/B 2RP090L-8/TR 2RP090M-8 2RP120L-8/B 2RP120L-8/TR 2RP120M-8 2RP145L-8/B 2RP145L-8/TR 2RP145M-8 2RP150L-8/B 2RP150L-8/TR 2RP150M-8 2RP230L-8/B 2RP230L-8/TR 2RP230M-8 2RP250L-8/B 2RP250L-8/FR 2RP250M-8 2RP300L-8/B 2RP470L-8/FR 2RP300M-8 2RP350L-8/B 2RP350L-8/FR 2RP350M-8 2RP400L-8/FR 2