



Contents



Highlights

Advanced Features

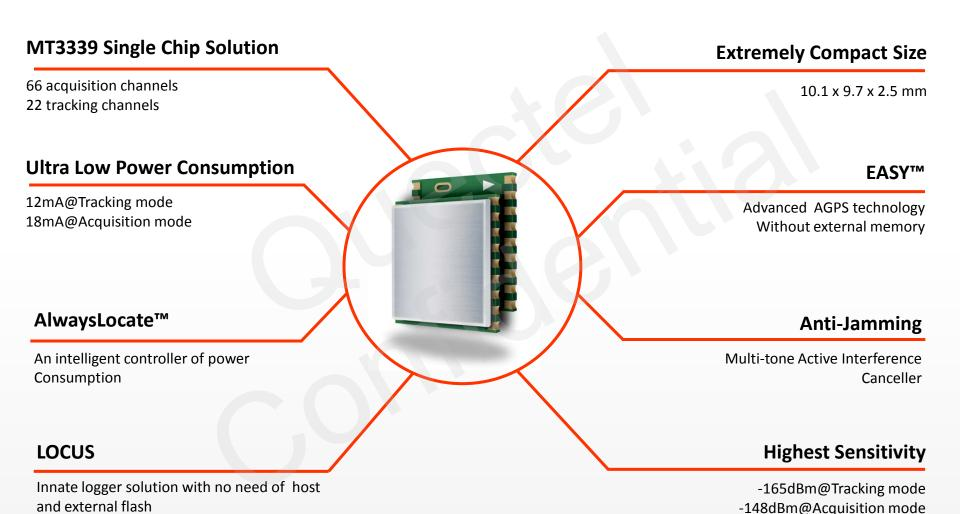
Quectel L70 Vs. Competitor's Product

Support Package



Highlights





Mechanical Dimensions





Length: 10.1 mm

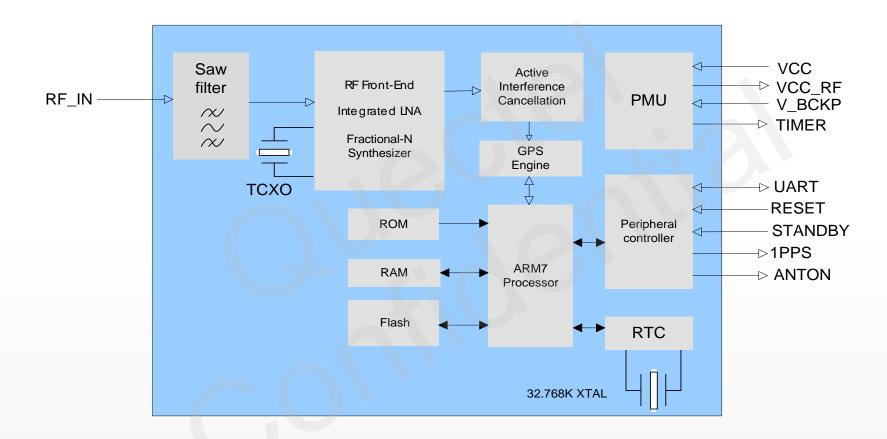
Width: 9.7 mm

Height: 2.5 mm

Weight: 0.6 g

Hardware Architecture





Firmware



- Protocol
 - NMEA 0183 standard V3.01
 - MTK Private Protocol: PMTK
- Configurable Operating Modes
 - UART: Adjustable 4800~115200bps (default: 9600bps)
 - Update rate: 1Hz (default), up to10Hz
 - Selectable output NMEA messages
 - Configurable Periodic Standby Mode

Target Applications



- Portable Devices
- > Vehicle Management
- > Asset Tracking
- Security System
- Connected PND
- GIS Application
- > Industrial PDA





Contents



Highlights

Advanced Features

Quectel L70 Vs. Competitor's Product

Support Package



Receiver Performance



- ➤ EASY[™], advanced AGPS technology without the need of external memory
- Extremely low power consumption, 12mA
- ➤ AlwaysLocate[™], an intelligent controller of periodic mode
- > LOCUS, innate logger solution with no need of host and external flash
- ➤ High sensitivity, -165dBm@Tracking, -148dBm@ Acquisition
- ➤ 66 acquisition channels, 22 tracking channels
- Support DGPS, QZSS, SBAS(WASS/EGNOS/MSAS/GAGAN)
- ➤ Anti-Jamming, Multi-tone Active Interference Canceller

Specifications

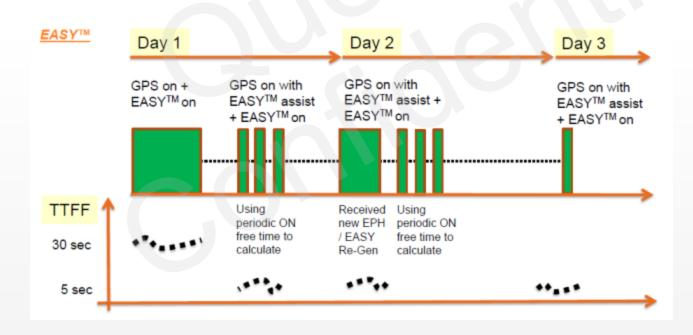


L1 Band Receiver (1575.42MHz)	Channel	22 (tracking) / 66 (acquisition)	Environmental	Operating Temperature	-40℃ to 85℃
	C/A code			Storage Temperature	-45℃ to 125℃
		WAAS, EGNOS MSAS,GAGAN	Dynamic Performance	Maximum Altitude	Max.18000m
	SBA			Maximum Velocity	Max.515m/s
Horizontal Position Accuracy	Autonomous	<2.5m CEP	Performance	Maximum Acceleration	4G
Velocity Accuracy	Without aid		Dimensions	10.1 x 9.7 x 2.5mm	
		<0.1m/s	Weight	Approx. 0.6g	
Acceleration Accuracy	Without aid	0.1m/s ²	Serial Interface	UART: Adjustable 4800~115200 bps Default: 9600bps	
Timing Accuracy	1PPS	10 ns			
Reacquisition Time		<1s	Update Rate	1Hz by default, up to10Hz	
			I/O Voltage	2.7V ~ 2.9V	
TTFF@-130dBm with EASY™	Cold Start	<15s	Protocols	NMEA 0183 PMTK	
	Warm Start	<5s	Power Supply	2.8V ~ 4.3V	
	Hot Start	<1s	Power Acquisition	18mA	
TTFF@-130dBm without EASY™	Cold Start	<35s	Power Tracking	12mA	
	Warm Start	<30s		1.4mA@AlwaysLocate™	
	Hot Start	<1s	Power Saving	7uA@Backup Mode	
Sensitivity	Acquisition	-148dBm	rower Saving	200uA@Standby Mode	
				Periodic Mode	
	Tracking	-165dBm	Antenna Type	Active or Passive	
	Re-acquisition	-160dBm	Antenna Power	External or Internal VCC_RF	

Self-AGPS EASY Technology(1)



- ➤ EASY™ is the abbreviation for Embedded Assist System for quick positioning. With EASY™ technology, the GPS engine can calculate and predict automatically single ephemeris (up to 3 days) when the power is on, and then save the predict information into the memory. So the GPS engine can use the information for positioning later if there are not enough information received from the satellites.
- > This function will be helpful for positioning and TTFF improvement under indoor or urban conditions.



Self-AGPS EASY Technology(2)



> TTFF Comparison

Test Condition		TTFF without EASY™	TTFF with EASY™
Under GPS signal Generator,	Cold Start	<35s	<15s
conductive power level -130dBm	Warm Start	<30s	<5 s

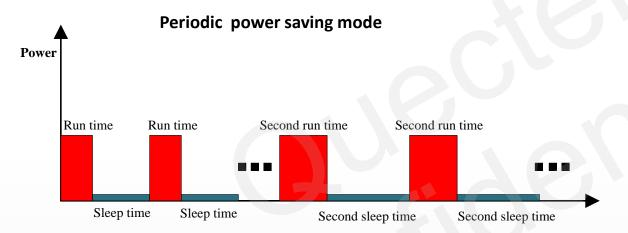
With EASY™ technology, L70 accelerates TTFF obviously.

Periodic Standby Mode



Periodic standby mode can control power on/off time of GPS periodically to reduce average power consumption, and on/off time can be configured by using PMTK command. For details, see the figure below. Periodic standby mode can be entered by sending the following PMTK command.

\$PMTK255, Type, Run time, Sleep time, Second run time, Second sleep time



Run time: tracking period (ms)

Sleep time: standby period (ms)

Second run time: extended acquisit

Second run time: extended acquisition period (ms) when GPS acquisition fails

during the Run time

Second sleep time: extended standby period (ms) when GPS acquisition fails

during the Run time

Notes:

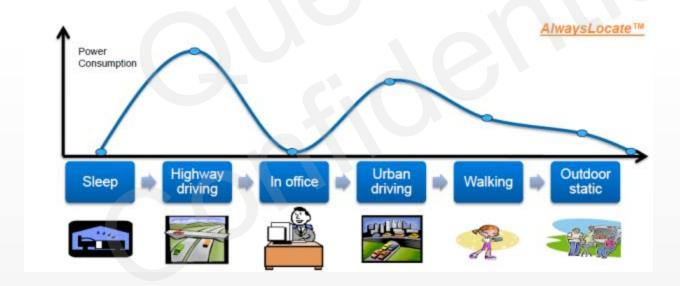
- 1. Normally, the GPS module will enter the periodic mode after successfully fixing position. But if acquisition fails, the GPS module still can enter this mode.
- 2. If GPS acquisition fails during the Run time, in order to ensure the success of reacquisition, it is better to set the longer Second run time.

Example: PMTK225, 2, 3000, 12000, 18000, 72000*15 for periodic mode with 3s in tracking mode and 12s sleep in standby mode. The average current is about 2.5mA.

AlwaysLocateTM Technology



- ➤ AlwaysLocate[™] is an intelligent controller of periodic mode.
- ➤L70 can adaptively adjust the on/off time to achieve balance between positioning accuracy and power consumption according to the environmental and motion conditions. So the average power consumption is lower in AlwaysLocate[™] power saving mode than that in periodic power saving mode. Typical average power is 1.4mA.



Contents



Highlights

Advanced Features

Quectel L70 Vs. Competitor's Product

Support Package



L70 vs. Ucompany NEX-6Q(1)



> Specification Comparison

Product Features		L70	Ucompany NEX-6Q	
Power supply		2.8V~4.3V	2.7V~3.6V	
Power Consumption	Acquisition Mode	18mA@3.3V	117mW@3.0V typical	
	Tracking Mode	12mA@3.3V		
Sensitivity	Acquisition	-148dBm	-148dBm	
	Tracking	-165dBm	-162dBm	
	Re-acquisition	-160dBm	-160dBm	
TTFF @ -130dBm	Hot Start	<1s	1s	
	Warm Start	<5s (EASY™)	26s	
	Cold Start	<15s (EASY™)	26s	
Position Accuracy		2.5m CEP	2.5m CEP	
Timing Accuracy 1PPS		10ns	30ns	
Data Update Rate		Up to 10Hz	Up to 5Hz	

L70 vs. Ucompany NEX-6Q(2)



> Tracking Comparison



When driving across overpass and making a turn, L70 module can still capture the accurate tracking data. But Ucompany module has a small drift.

L7Q(30 vs. Ucompany NEX-6)



> Tracking Comparison



When driving under the overpass, L70 module shows its excellent performance. But Ucompany's module has a bigger drift.

Contents



Highlights

Advanced Features

Quectel L70 Vs. Competitor's Product

Support Package



Support Package(1)



Evaluation Board

- > Interfaces
 - GPS serial port
 - Antenna interface
 - Adapter interface

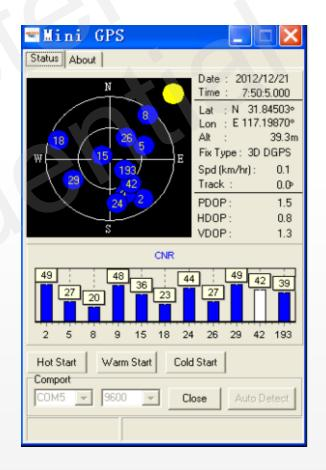
- Accessories
 - Serial port cable
 - DC 5V/2A power adapter
 - GPS antenna



Support Package(2)



- Documents
 - Hardware Design
 - GPS Protocol
 - Part&Decal in PADS and Protel Format
 - Evaluation Board User Guide
 - Circuit Reference Design
- PC tool
 - MiniGPS-GPS testing tool





Q&A...

Thank you

