

YG875C20R (200V, 20A)

FUJI Diode

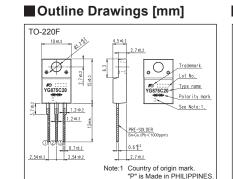
Ultra Low IR Schottky Barrier Diode

Features

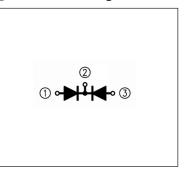
- Ultra Low IR
- Low VF
- Tj MAX = 175°C
- · High reliability at higher temperatures

Applications

- · High frequency operation
- DC-DC converters
- AC adapter



Connection diagram



Maximum Ratings and Characteristics

• Maximum ratings (at Ta=25°C Unless otherwise specified)

Item	Symbols	Conditions	Ratings	Units
Repetitive peak reverse voltage	VRRM		200	V
Isolating voltage	Viso	Terminals-to-case, AC.1min	1500	V
Average output current	lo	50Hz Square wave duty =1/2 Tc =127°C	20 *	А
Non-repetitive surge current **	IFSM	Sine wave, 10ms 1shot	145	А
Operating junction temperature	Tj		175	°C
Storage temperature	Tstg		-40 to +175	°C

*Out put current of center tap full wave connection.

**Rating per element

• Electrical characteristics (at Ta=25°C Unless otherwise specified)

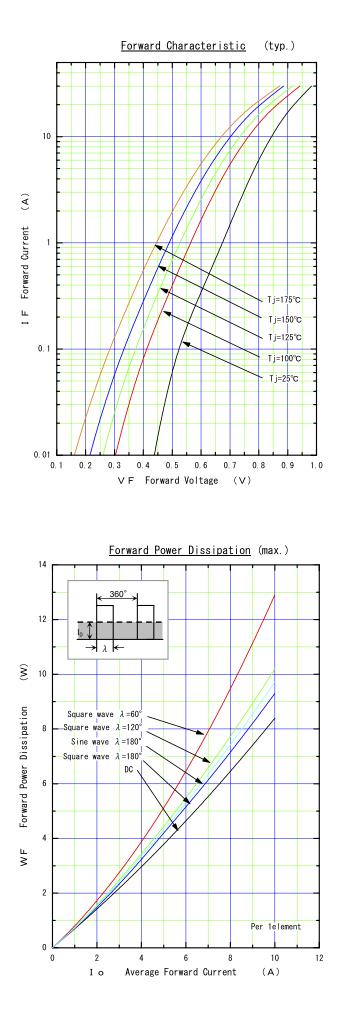
Item	Symbols	Conditions	Maximum	Units
Forward voltage***	VF	I⊧ = 10 A	0.93	V
Reverse current***	IR	Vr =Vrrm	20	μA
Thermal resistance	Rth(j-c)	Junction to case	2.5	°C/W

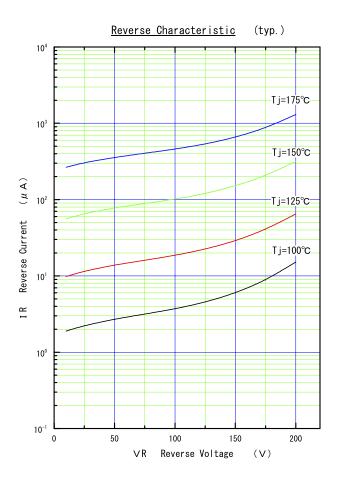
***Rating per element

Mechanical characteristics

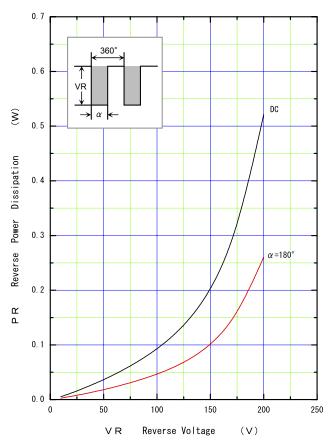
Item	Conditions	Ratings	Units
Mounting torque	Recommended torque	0.3 to 0.5	N•m
Approximate mass		2.0	g

http://www.fujisemi.com



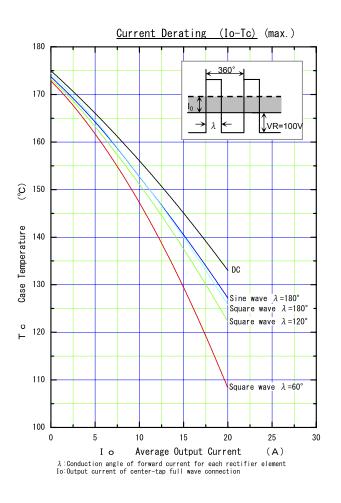


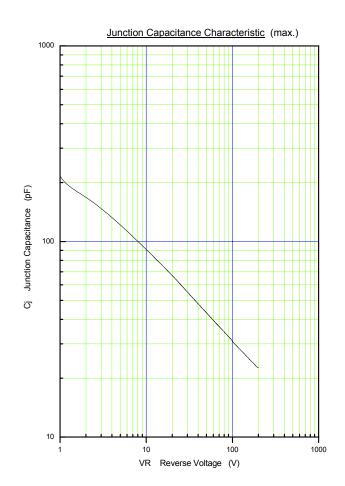
<u>Reverse Power Dissipation</u> (max.)



FUJI Diode

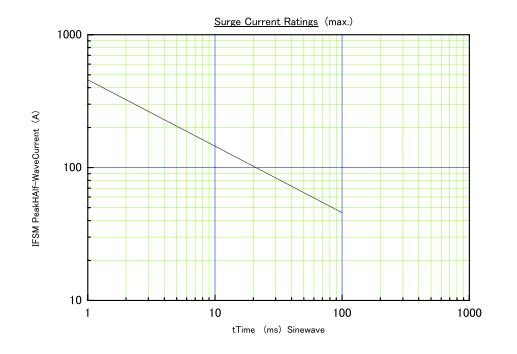
http://www.fujisemi.com



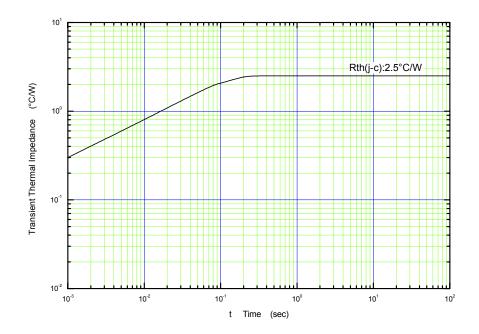


Surge Capability (max.)

3



Transient Thermal Impedance (max.)



N N	/ARNING
 This Catalog contains the product specifications, characteristics The contents are subject to change without notice for specification Catalog, be sure to obtain the latest specifications. 	
is (or shall be deemed) granted. Fuji Electric Systems Co., Ltd. m	ther intellectual property right owned by Fuji Electric Systems Co., Ltd.
 Although Fuji Electric Systems Co., Ltd. is enhancing product qu products may become faulty. When using Fuji Electric semicondi adequate safety measures to prevent the equipment from causin become faulty. It is recommended to make your design fail-safe, 	uctor products in your equipment, you are requested to take g a physical injury, fire, or other problem if any of the products
	he following electronic and electrical equipment which has ations equipment (terminal devices) ome appliances • Personal equipment • Industrial robots etc.
 5. If you need to use a product in this Catalog for equipment require below, it is imperative to contact Fuji Electric Systems Co., Ltd. to such equipment, take adequate measures such as a backup system product incorporated in the equipment becomes faulty. Transportation equipment (mounted on cars and ships) Traffic-signal control equipment Emergency equipment for responding to disasters and anti-burg. 	 o obtain prior approval. When using these products for tem to prevent the equipment from malfunctioning even if a Fuji's Trunk communications equipment Gas leakage detectors with an auto-shut-off feature
 6. Do not use products in this Catalog for the equipment requiring equipment (without limitation). Space equipment Aeronautic equipment N 	strict reliability such as the following and equivalents to strategic uclear control equipment
Copyright ©1996-2008 by Fuji Electric Systems Co., Ltd. All righ No part of this Catalog may be reproduced in any form or by any	ts reserved. means without the express permission of Fuji Electric Systems Co., Ltd.
 If you have any question about any portion in this Catalog, ask F using the product. Neither Fuji Electric Systems Co., Ltd. nor its agents shall be liab accordance with instructions set forth herein. 	