

High power NPN epitaxial planar bipolar transistor

Features

- High breakdown voltage V_{CEO} = 140 V
- Typical f_t = 20 MHz
- Fully characterized at 125 °C

Application

■ Power supply

Description

The device is a NPN transistor manufactured using new BiT-LA (Bipolar transistor for linear amplifier) technology. The resulting transistor shows good gain linearity behaviour.

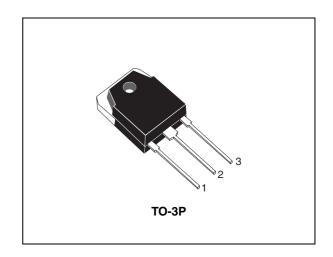


Figure 1. Internal schematic diagram

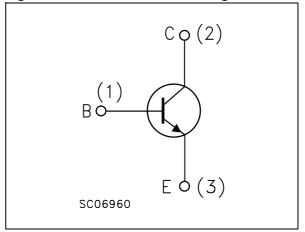


Table 1. Device summary

Order code	Marking	Package	Packaging
2SD1047	2SD1047	TO-3P	Tube

Electrical ratings 2SD1047

1 Electrical ratings

Table 2. Absolute maximum ratings

Symbol	Parameter	Value	Unit
V _{CBO}	Collector-base voltage (I _E = 0)	200	٧
V _{CEO}	Collector-emitter voltage (I _B = 0)	140	٧
V _{EBO}	Emitter-base voltage ($I_C = 0$)	6	٧
Ic	Collector current	12	Α
I _{CM}	Collector peak current (t _P < 5 ms)	20	Α
P _{tot}	Total dissipation at T _c = 25 °C	100	W
T _{stg}	Storage temperature	-65 to 150	°C
T _J	Max. operating junction temperature	150	°C

Table 3. Thermal data

Symbol	Parameter	Value	Unit
R _{thj-case}	Thermal resistance junction-case max	1.25	°C/W

2 Electrical characteristics

 $(T_{case} = 25 \, ^{\circ}C; \text{ unless otherwise specified})$

Table 4. Electrical characteristics

Symbol	Parameter	Test conditions	Min.	Тур.	Max.	Unit
I _{CBO}	Collector cut-off current (I _E = 0)	V _{CB} = 200 V			0.1	μΑ
I _{EBO}	Emitter cut-off current (I _C = 0)	V _{EB} = 6 V			0.1	μΑ
V _{(BR)CEO} ⁽¹⁾	Collector-emitter breakdown voltage (I _B = 0)	I _C = 50 mA	140			V
V _{(BR)CBO}	Collector-base breakdown voltage (I _E = 0)	I _C = 100 μA	200			V
V _{(BR)EBO} ⁽¹⁾	Emitter-base breakdown voltage (I _C = 0)	I _E = 1 mA	6			V
V _{CE(sat)} ⁽¹⁾	Collector-emitter saturation voltage	$I_C = 5 A$ $I_B = 500 mA$ $I_C = 7 A$ $I_B = 700 mA$			0.5 0.7	V V
V _{BE}	Base-emitter voltage	V _{CE} = 5 V I _C = 5 A			1.3	V
h _{FE}	DC current gain	$I_C = 1 A$ $V_{CE} = 5 V$ $I_C = 5 A$ $V_{CE} = 4 V$	60 50		200	
f _T	Transition frequency	$I_C = 0.5 \text{ A}$ $V_{CE} = 12 \text{ V}$		20		MHz
C _{CBO}	Collector-base capacitance (I _E = 0)	V _{CB} = 10 V f = 1 MHz		150		pF
	Resistive Load					
t _{on}	Turn-on time	$V_{CC} = 60 \text{ V}$ $I_{C} = 5 \text{ A}$		0.22		μs
t _{stg}	Storage time	$I_{B1} = -I_{B2} = 0.5 A$		4.3		μs
t _f	Fall time			0.5		μs

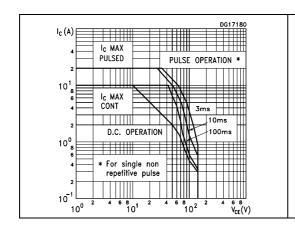
^{1.} Pulse duration = 300 μ s, duty cycle \leq 1.5 %

Electrical characteristics 2SD1047

2.1 Electrical characteristics (curves)

Figure 2. Safe operating area

Figure 3. Output characteristics



I_C(A)

10

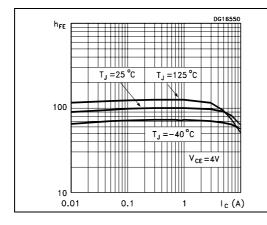
140mA

120mA
100mA
80mA
40mA
40mA

1_B=20mA
0
0
2
4
6
8
V_{CE}(V)

Figure 4. DC current gain

Figure 5. Collector-emitter saturation voltage



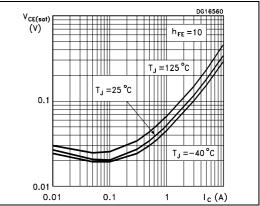
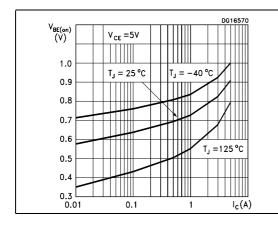
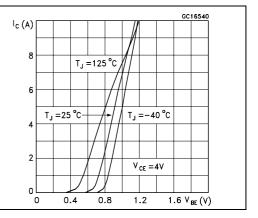


Figure 6. Base-emitter voltage

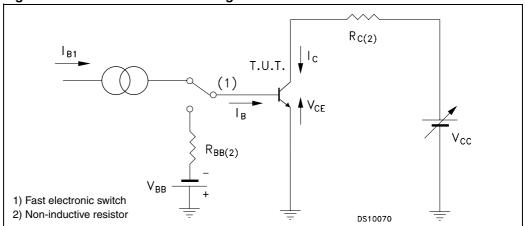
Figure 7. Base-emitter voltage





2.2 Test circuit

Figure 8. Resistive load switching test circuit

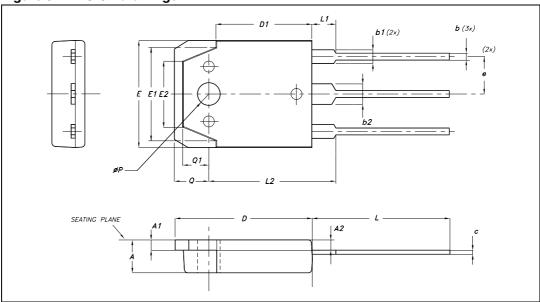


Electrical characteristics 2SD1047

Table 5. TO-3P mechanical data

Dim		mm	
Dim.	Min.	Тур.	Max.
Α	4.6		5
A1	1.45	1.50	1.65
A2	1.20	1.40	1.60
b	0.80	1	1.20
b1	1.80		2.20
b2	2.80		3.20
С	0.55	0.60	0.75
D	19.70	19.90	20.10
D1		13.90	
Е	15.40		15.80
E1		13.60	
E2		9.60	
е	5.15	5.45	5.75
L	19.50	20	20.50
L1		3.50	
L2	18.20	18.40	18.60
Р	3.10		3.30
Q		5	
Q1		3.80	

Figure 9. TO-3P drawings



3 Package mechanical data

In order to meet environmental requirements, ST offers these devices in different grades of ECOPACK® packages, depending on their level of environmental compliance. ECOPACK® specifications, grade definitions and product status are available at: www.st.com. ECOPACK is an ST trademark.

8/10 Doc ID 018729 Rev 1

2SD1047 Revision history

4 Revision history

Table 6. Document revision history

Date	Revision	Changes
12-Apr-2011	1	Initial release.

Please Read Carefully:

Information in this document is provided solely in connection with ST products. STMicroelectronics NV and its subsidiaries ("ST") reserve the right to make changes, corrections, modifications or improvements, to this document, and the products and services described herein at any time, without notice.

All ST products are sold pursuant to ST's terms and conditions of sale.

Purchasers are solely responsible for the choice, selection and use of the ST products and services described herein, and ST assumes no liability whatsoever relating to the choice, selection or use of the ST products and services described herein.

No license, express or implied, by estoppel or otherwise, to any intellectual property rights is granted under this document. If any part of this document refers to any third party products or services it shall not be deemed a license grant by ST for the use of such third party products or services, or any intellectual property contained therein or considered as a warranty covering the use in any manner whatsoever of such third party products or services or any intellectual property contained therein.

UNLESS OTHERWISE SET FORTH IN ST'S TERMS AND CONDITIONS OF SALE ST DISCLAIMS ANY EXPRESS OR IMPLIED WARRANTY WITH RESPECT TO THE USE AND/OR SALE OF ST PRODUCTS INCLUDING WITHOUT LIMITATION IMPLIED WARRANTIES OF MERCHANTABILITY, FITNESS FOR A PARTICULAR PURPOSE (AND THEIR EQUIVALENTS UNDER THE LAWS OF ANY JURISDICTION), OR INFRINGEMENT OF ANY PATENT, COPYRIGHT OR OTHER INTELLECTUAL PROPERTY RIGHT.

UNLESS EXPRESSLY APPROVED IN WRITING BY AN AUTHORIZED ST REPRESENTATIVE, ST PRODUCTS ARE NOT RECOMMENDED, AUTHORIZED OR WARRANTED FOR USE IN MILITARY, AIR CRAFT, SPACE, LIFE SAVING, OR LIFE SUSTAINING APPLICATIONS, NOR IN PRODUCTS OR SYSTEMS WHERE FAILURE OR MALFUNCTION MAY RESULT IN PERSONAL INJURY, DEATH, OR SEVERE PROPERTY OR ENVIRONMENTAL DAMAGE. ST PRODUCTS WHICH ARE NOT SPECIFIED AS "AUTOMOTIVE GRADE" MAY ONLY BE USED IN AUTOMOTIVE APPLICATIONS AT USER'S OWN RISK.

Resale of ST products with provisions different from the statements and/or technical features set forth in this document shall immediately void any warranty granted by ST for the ST product or service described herein and shall not create or extend in any manner whatsoever, any liability of ST.

ST and the ST logo are trademarks or registered trademarks of ST in various countries.

Information in this document supersedes and replaces all information previously supplied.

The ST logo is a registered trademark of STMicroelectronics. All other names are the property of their respective owners.

© 2011 STMicroelectronics - All rights reserved

STMicroelectronics group of companies

Australia - Belgium - Brazil - Canada - China - Czech Republic - Finland - France - Germany - Hong Kong - India - Israel - Italy - Japan -Malaysia - Malta - Morocco - Philippines - Singapore - Spain - Sweden - Switzerland - United Kingdom - United States of America

10/10 Doc ID 018729 Rev 1



Mouser Electronics

Authorized Distributor

Click to View Pricing, Inventory, Delivery & Lifecycle Information:

STMicroelectronics: 2SD1047