



### Silicon NPN SMD triode;

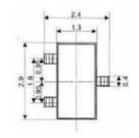
1: base 2: emitter 3: collector

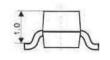
encapsulation mode: SOT-23

Marking code: BC817 Classification of hFE

| Rank    | BC817-16     | BC817-25 | BC817-40 |  |
|---------|--------------|----------|----------|--|
| Range   | ange 100-250 |          | 250-600  |  |
| Marking | 6A           | 6B       | 6Ç       |  |

### **Ouline example**







## Maximum ratings(Ta=25℃ unless otherwise noted)

|        | -                       |   |
|--------|-------------------------|---|
| Symbol | Value                   | Unit  |
| Vсво   | 50                      | V   |
| VCEO   | 45                      | V   |
| VEBO   | 5                       | V   |
| Ic     | 500                     | mA  |
| Pc     | 300                     | mW  |
| TJ     | -65~150                 | °C  |
| Tstg   | -65~150                 | $^{\circ}$                                      |
|        | VCBO VCEO VEBO IC PC TJ | VCBO 50 VCEO 45 VEBO 5 IC 500 PC 300 TJ -65~150 |

### **Electrical Characteristics (Ta 25°C unless otherwise noted)**

| Licetifedi Offdiaeteristics (1d 25 © diffess otherwise flotted) |          |                            |     |     |          |  |
|---|----------|----------------------------|-----|-----|----------|--|
| Parameter   | Symbol   | Test Condition             | Min | Max | Unit     |  |
| Collector-Base Breakdown Voltage                                | Vсво     | IC=100uA IE=0              | 50  |     | ٧        |  |
| Collector-Emitter Breakdown Voltage                             | VCEO     | IC=1mA IB=0                | 45  |     | <b>V</b> |  |
| Emitter-Base Breakdown Voltage                                  | VEBO     | IE=100uA IC=0              | 5   |     | ٧        |  |
| Collector Cutoff Current  | Ісво     | VCB=50V IE=0               |     | 100 | nA       |  |
| Collector Cutoff Current  | ICEO     | VCE=45V IB=0               |     | 100 | nA       |  |
| Emitter Cutoff Current  | ІЕВО     | VEB=5V IB=0                |     | 100 | nA       |  |
|   | HFE(A)   | VCE=1V IC=100mA            | 100 | 600 |          |  |
| DC Current Gain   | HFE(B)   | VCE=1V IC=500mA            | 40  |     |          |  |
| Collector-Emitter Saturation Voltage                            | VCE(sat) | IC=500mA IB=50mA           |     | 0.7 | ٧        |  |
| Collector-Base Saturation Voltage                               | VBE(sat) | IC=500mA IB=50mA           |     | 1.2 | ٧        |  |
| Base-Emitter Voltage  | VBE(on)  | IC=500mA VCE=1V            |     | 1.2 | V        |  |
| transition frequency  | fτ       | VCE=5V IC=10mA<br>f=100MHz | 100 |     | MHz      |  |

# REEL TAPING SPECIFICATIONS FOR SURFACE MOUNT DEVICES-SOT-23

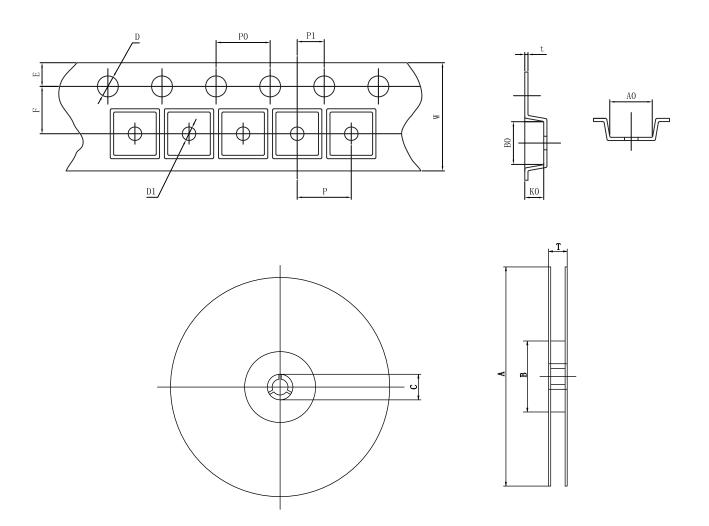


Fig.: Configuration of SOT-23 TAPING

| ITEM                   | SYMBOL         | SPECIFICATIONS (mm) | SPECIFICATIONS (inch) |
|------------------------|----------------|---------------------|-----------------------|
| Carrier width          | A0             | 3.25 Max.           | 0.128 Max.            |
| Carrier length         | B0             | 2.87 Max.           | 0.113 Max.            |
| Carrier depth          | K <sub>0</sub> | 1.32 Max.           | 0.052 Max.            |
| Sprocket hole          | D              | 1.5+0.1/0           | 0.059+0.004/0         |
| Reel outside diameter  | A              | 178±1.0             | 7.009±0.039           |
| Reel inner diameter    | В              | 54 Min.             | 2.126 Min.            |
| Feed hole diameter     | С              | 13.0±0.20           | 0.512±0.008           |
| Strocket hole position | E              | 1.75±0.10           | 0.069±0.004           |
| Punch hole position    | F              | 3.5±0.05            | 0.138±0.002           |
| Punch hole pitch       | Р              | 4.0±0.10            | 0.158±0.004           |
| Sprocket hole pitch    | P0             | 4.0±0.10            | 0.158±0.004           |
| Embossment center      | P1             | 2.0±0.05            | 0.079±0.002           |
| Overall tape thickness | t              | 0.242 Max.          | 0.010 Max.            |
| Tape width             | W              | 8.0+0.3/-0.1        | 0.315+0.012/-0.004    |
| Reel width             | Т              | 12.5 Max.           | 0.492 Max.            |
| Punch hole diameter    | D1             | 1.05 Max.           | 0.041 Max.            |

Note: Devices are packed in accordance with EIA standard RS-481-A and specification given above. Available only for SOT-23 devices.

# PACKAGING OF DIODE

### REEL PACK

| PACKAG   | E PACKING CODE | REEL<br>(EA) | COMPONENT<br>SPACE(mm) | TAPE SPACE (mm) | REEL DIA<br>(mm) | CARTON SIZE (mm) | EA PER<br>CARTON | GROSS<br>WEIGHT(Kg) |
|----------|----------------|--------------|------------------------|-----------------|------------------|------------------|------------------|---------------------|
| SOT-23/- | L -T           | 3,000        |                        |                 | 178              | 438*438*220      | 180,000          |                     |

## **DISCLAIMER NOTICE**

Rectron Inc reserves the right to make changes without notice to any product specification herein, to make corrections, modifications, enhancements or other changes. Rectron Inc or anyone on its behalf assumes no responsibility or liability for any errors or inaccuracies. Data sheet specifications and its information contained are intended to provide a product description only. "Typical" parameters which may be included on RECTRON data sheets and/ or specifications can and do vary in different applications and actual performance may vary over time. Rectron Inc does not assume any liability arising out of the application or use of any product or circuit.

Rectron products are not designed, intended or authorized for use in medical, life-saving implant or other applications intended for life-sustaining or other related applications where a failure or malfunction of component or circuitry may directly or indirectly cause injury or threaten a life without expressed written approval of Rectron Inc. Customers using or selling Rectron components for use in such applications do so at their own risk and shall agree to fully indemnify Rectron Inc and its subsidiaries harmless against all claims, damages and expenditures.



# **Mouser Electronics**

**Authorized Distributor** 

Click to View Pricing, Inventory, Delivery & Lifecycle Information:

Rectron: